2311 Wilson Boulevard Suite 400 Arlington VA 22201 USA Phone 703 524 8800 | Fax 703 562 1942 www.ahrinet.org

we make life better®

January 14, 2022

Contact: Adanna Le Gendre

Phone: 703.600.0363

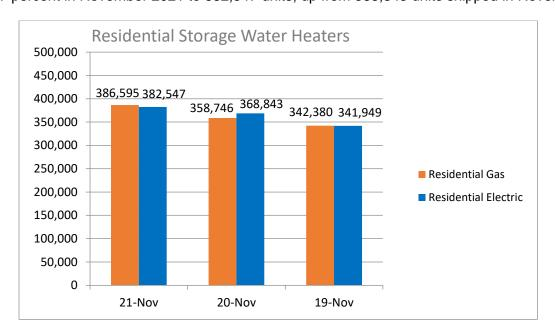
Public data is available in Excel format here.

Please see our FAQs here.

AHRI Releases November 2021 U.S. Heating and Cooling Equipment Shipment Data

Residential Storage Water Heaters

U.S. shipments of residential gas storage water heaters for November 2021 increased 7.8 percent, to 386,595 units, up from 358,746 units shipped in November 2020. Residential electric storage water heater shipments increased 3.7 percent in November 2021 to 382,547 units, up from 368,843 units shipped in November 2020.

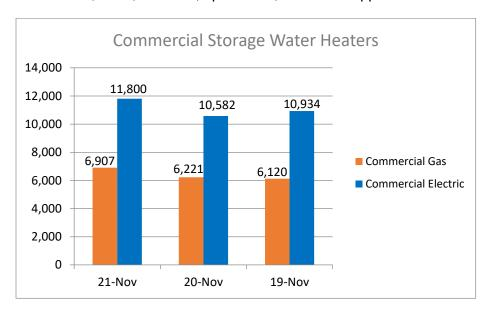


Year-to-date U.S. shipments of residential gas storage water heaters increased 8.5 percent, to 4,517,577 compared to 4,162,667 shipped during that same period in 2020. Residential electric storage water heater shipments increased 5.9 percent year-to-date, to 4,460,115 units, compared to 4,212,512 shipped during the same period in 2020.

Year-to-Date				
	Nov 21 YTD	Nov 20 YTD	%CHG. (From 2020- 2021)	Nov 19 YTD
Residential Storage Gas	4,517,577	4,162,667	+8.5	3,971,353
Residential Storage Electric	4,460,115	4,212,512	+5.9	3,818,316

Commercial Storage Water Heaters

Commercial gas storage water heater shipments increased 11.0 percent in November 2021, to 6,907 units, up from 6,221 units shipped in November 2020. Commercial electric storage water heater shipments increased 11.5 percent in November 2021, to 11,800 units, up from 10,582 units shipped in November 2020.

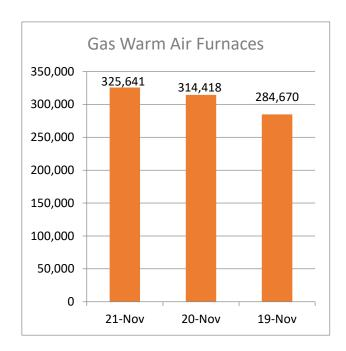


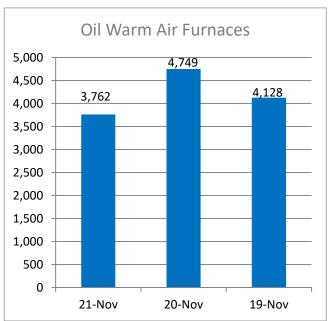
Year-to-date U.S. shipments of commercial gas storage water heaters increased 14.8 percent, to 82,758 units, compared with 72,117 units shipped during the same period in 2020. Year-to-date commercial electric storage water heater shipments increased 9.6 percent, to 140,025 units, up from 127,765 units shipped during the same period in 2020.

Year-to-Date				
	Nov 21 YTD	Nov 20 YTD	%CHG. (From 2020-2021)	Nov 19 YTD
Commercial Storage Gas	82,758	72,117	+14.8	81,276
Commercial Storage Electric	140,025	127,765	+9.6	138,522

Warm Air Furnaces

U.S. shipments of gas warm air furnaces for November 2021 increased 3.6 percent, to 325,641 units, up from 314,418 units shipped in November 2020. Oil warm air furnace shipments decreased 20.8 percent, to 3,762 units in November 2021, down from 4,749 units shipped in November 2020.



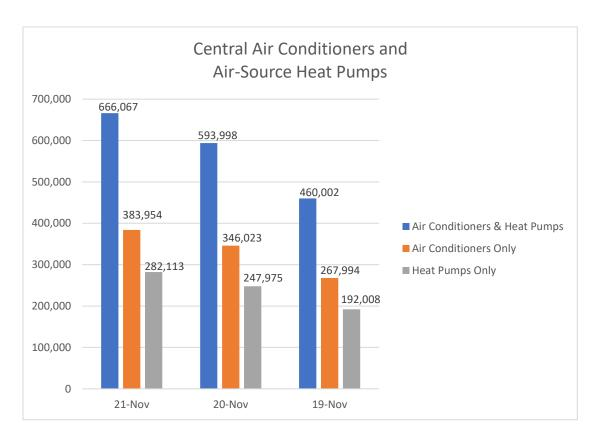


Year-to-date U.S. shipments of gas warm air furnaces increased 22.9 percent, to 3,685,889 units, compared with 2,998,085 units shipped during the same period in 2020. Year-to-date U.S. shipments of oil warm air furnaces increased 10.9 percent, to 35,303 units, compared with 31,832 units shipped during the same period in 2020.

Year-to-Date				
	Nov 21 YTD	Nov 20 YTD	%CHG. (From 2020-2021)	Nov 19 YTD
Gas Warm Air Furnaces	3,685,889	2,998,085	+22.9	3,154,273
Oil Warm Air Furnaces	35,303	31,832	+10.9	35,669

Central Air Conditioners and Air-Source Heat Pumps

U.S. shipments of central air conditioners and air-source heat pumps totaled 666,067 units in November 2021, up 12.1 percent from 593,998 units shipped in November 2020. U.S. shipments of air conditioners increased 11.0 percent, to 383,954 units, up from 346,023 units shipped in November 2020. U.S. shipments of air-source heat pumps increased 13.8 percent, to 282,113 units, up from 247,975 units shipped in November 2020.



Year-to-date combined shipments of central air conditioners and air-source heat pumps increased 9.2 percent, to 9,569,242 units, up from 8,764,619 units shipped during the same period in 2020. Year-to-date shipments of central air conditioners increased 6.1 percent, to 5,930,089 units, up from 5,588,393 units shipped during the same period in 2020. The year-to-date total for heat pump shipments increased 14.6 percent, to 3,639,153, up from 3,176,226 units shipped during the same period in 2020.

Year-to-Date				
	Nov 21 YTD	Nov 20 YTD	%CHG. (From 2020- 2021)	Nov 19 YTD
Air Conditioners & Heat Pumps Combined Total	9,569,242	8,764,619	+9.2	7,960,827
Air Conditioners Only	5,930,089	5,588,393	+6.1	5,056,087
Heat Pumps Only	3,639,153	3,176,226	+14.6	2,904,740

U.S. Manufacturers' Shipments of Central Air Conditioners and Air-Source Heat Pumps

Month					
Size Description (000) BTUH	2021 Total	% Change from 2020	2019 Total		
Under 16.5	36,408	+42.4	23,415		
16.5-21.9	65,998	+11.6	44,826		
22-26.9	118,755	+7.3	86,240		
27-32.9	93,634	+12.9	69,230		
33-38.9	131,807	+8.5	92,554		
39-43.9	55,319	+22.7	33,815		
44-53.9	77,099	+7.1	48,624		
54-64.9	65,407	+12.8	40,176		
65-96.9	7,502	+12.9	7,472		
97-134.9	6,133	+18.4	5,480		
135-184.9	3,880	+19.8	3,984		
185-249.9	1,551	+1.9	1,752		
250-319.9	1,348	-6.6	1,045		
320-379.9	324	+11.7	397		
380-539.9	365	+9.9	329		
540-639.9	239	+10.6	215		
640-799.9	90	-19.6	152		
800.0-899.9	40	+5.3	78		
900.0-999.9	67	0.0	68		
1,000.0-1,199.9	24	-40.0	35		
1,200.0 & Over	77	-18.1	115		

טוז				
Size Description (000) BTUH	2021 Total	% Change from 2020	2019 Total	
Under 16.5	439,618	+32.1	286,870	
16.5-21.9	858,166	+7.3	690,263	
22-26.9	1,895,306	+10.1	1,536,352	
27-32.9	1,507,334	+7.6	1,252,290	
33-38.9	2,049,492	+9.3	1,686,354	
39-43.9	722,447	+7.3	613,733	
44-53.9	1,036,742	+5.7	894,060	
54-64.9	797,655	+8.3	714,393	
65-96.9	93,062	+8.8	101,868	
97-134.9	73,235	+14.6	77,859	
135-184.9	46,206	+7.6	52,621	
185-249.9	19,750	+2.4	23,596	
250-319.9	16,885	+6.0	14,947	
320-379.9	3,650	+0.6	3,865	
380-539.9	3,574	-6.1	4,097	
540-639.9	2,402	-16.9	2,892	
640 & Over	1,218	-5.3	1,494	
800.0-899.9	493	-32.8	769	
900.0-999.9	662	-18.4	726	
1,000.0-1,199.9	382	-31.7	481	
1,200.0 & Over	963	-1.1	1,297	
TOTAL	9,569,242	+9.2	7,960,827	

VTD

Notes and FAQs

TOTAL

A shipment is defined as when a unit transfers ownership; a consignment is not a transfer of ownership. Industry data is aggregated from the information supplied by AHRI member companies that participate in the statistics program and can be subject to revision. Published year-to-date data is inclusive of all revisions. No other AHRI data (e.g., by state or region) is available to the public other than that published. AHRI does not conduct any market forecasting and is not qualified to discuss market trends. BTUHs of 64.9 and below are for residential units; 65.0 and above for commercial. For previous monthly shipment releases and historical data, please see http://www.ahrinet.org/statistics.

How do my colleagues subscribe to the report?
Go to http://www.ahrinet.org/statistics and click on Subscribe.

666,067

2. Does this data represent shipments to the United States only or are shipments outside of the United States included? This data represents shipments to customers in the United States only.

460,002

- 3. Do you provide U.S. data by state? That data is not available publicly.
- 4. Is historical data available in Excel?

It is available monthly reflecting exactly the data presented in the monthly public release.

+12.1

- 5. Can I purchase additional industry data from AHRI?
- No, AHRI Statistics data are not for sale.
- 6. How much of the industry does the data represent?

Although we cannot get into specifics about how much of the industry the data represents, in general, AHRI is one of the largest trade associations in the nation, representing more than 300 heating, water heating, ventilation, air conditioning and commercial refrigeration manufacturers within the global HVACR industry. AHRI's 300+ member companies account for more than 90 percent of the residential and commercial air conditioning, space heating, water heating, and commercial refrigeration equipment manufactured and sold in North America.

About AHRI

The Air-Conditioning, Heating, and Refrigeration Institute (AHRI) is the trade association representing manufacturers of air conditioning, heating, and commercial refrigeration, and water heating equipment. An internationally recognized advocate for the industry, AHRI develops standards for and certifies the performance of many of these products. AHRI's 300+ member companies manufacture quality, efficient, and innovative residential and commercial air conditioning, space heating, water heating, and commercial refrigeration equipment and components for sale in North America and around the world.